

Who helped with this report?

We thank the California Developmental Disabilities Consumer Advisory Committee. Their ideas help make this report easy to understand! Thanks also to everyone who let us take and use their pictures. They helped make this report interesting.

Michael Cornejo Tracey Mensch

Marcia Dinkelspiel David Oster

Joseph Flanagan Rene Rodriguez

Krisi Franzone Pattie Simpkins

Michelle Gordon Robert Taylor

Sue Ann Hankensiefken Cindy White

Lisa Krueger Eduardo A. Zapata

What We Have Learned From the National Core Indicators Adult Consumer Survey

NCI Results From People Across Tennessee in 2015-16 User-Friendly Version

A Collaborative Effort of:





Cover art by Donald Roberts (1962 -2009)



Donald was a former member of the statewide Consumer Advisory Committee in California, Valley Mountain Regional Center Board of Directors, Olmstead Advisory Committee, California Memorial Project, and Self-Advocacy Council 6. Donald was dedicated to the empowerment of people with disabilities and expressed his experiences and dreams through his artwork.

What Is National Core Indicators (NCI)?

Each year, NCI asks people with intellectual and developmental disabilities (ID) and their families about the services they get and how they feel about them. NCI uses surveys so that the same questions can be asked to a large group.

Who is interviewed?

Each year people in many states take part in an NCI meeting. Every year a new group of people are asked to meet. During the meeting people are asked the NCI survey questions. The questions are asked to the person who gets services from the state. For some questions, a family member, friend, or staff member who knows the person well can answer.

What is this report?

This report shows the answers that people gave to some NCI survey questions. Each page shows a different question and the answers. Each page also has a pie graph. It shows how many people said **yes** and how many said **no**. There are also words and stick figures that show how many yes and no answers there were for each question. The answers are whole numbers (like 60% or 90%).

In this report, we show the answers to the questions that people are most interested in. Like, "Did you choose your job?"

This report can help people talk about services and supports. If you want more information, you can look up the full report at:

http://www.nationalcoreindicators.org

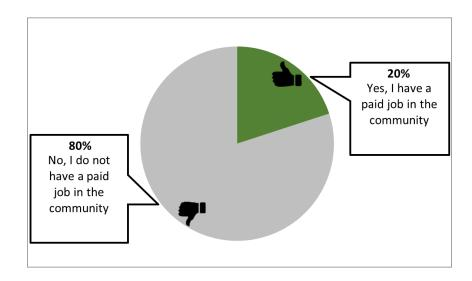
Do you have a paid job in your community?











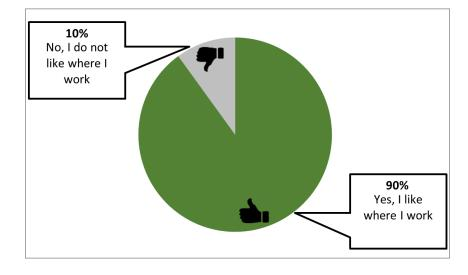


NCI tells us 2 out of every 10 people have a paid job in the community.

Do you like where you work?









NCI tells us **9** out of every **10** people who have a paid job in the community said they like where they work.

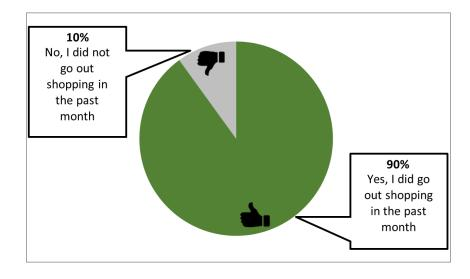
Did you go out shopping in the past month?













NCI tells us 9 out of every 10 people said they went out shopping in the past month.

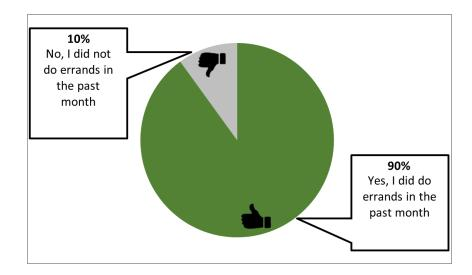
Did you do errands in the past month?













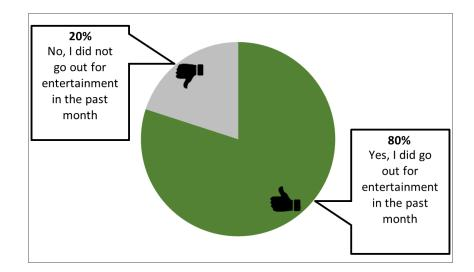
NCI tells us **9** out of every **10** people said **they did errands in the past month.**

Did you go out for entertainment in the past month?











NCI tells us **8** out of every **10** people said they went out for entertainment in the past month.

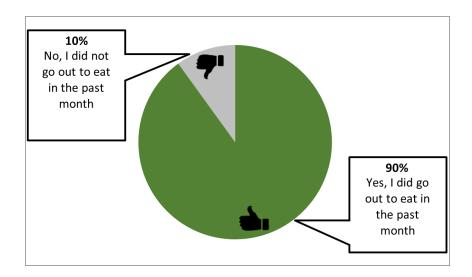
Did you go out to eat in the past month?









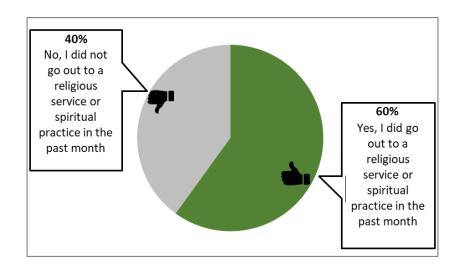




NCI tells us 9 out of every 10 people said they went out to eat in the past month.

Did you go out to a religious service or spiritual practice in the past month?







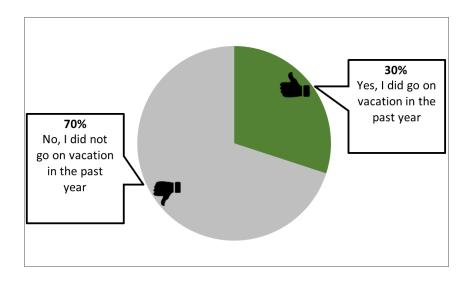
NCI tells us 6 out of every 10 people said they went out to a religious service or spiritual practice in the past month.

Did you go on vacation in the past year?












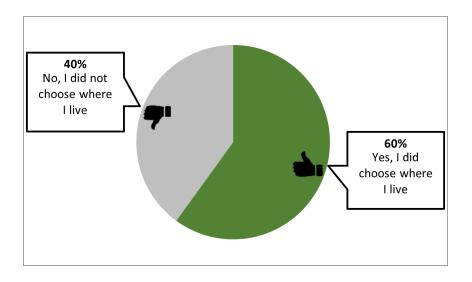
NCI tells us 3 out of every 10 people said they went on vacation in the past year.

Did you choose where you live?





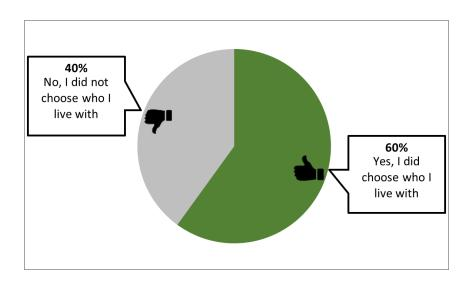




NCI tells us 6 out of every 10 people said they chose where they live.

Did you choose who you live with?





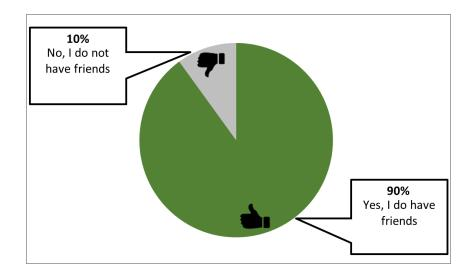


NCI tells us 6 out of every 10 people said they chose who they live with.

Do you have friends you like to talk to or do things with?







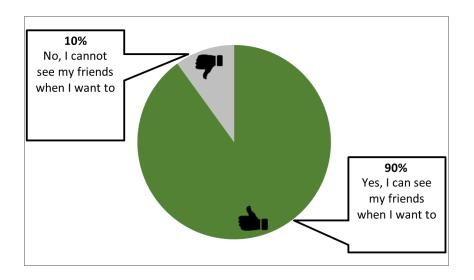


NCI tells us **that** 9 out of **every** 10 people **said they have friends.**

Can you see your friends when you want to?







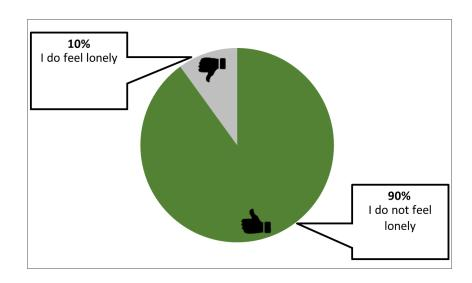


NCI tells us that 9 out of every 10 people said they can see their friends when they want to.

Do you ever feel lonely?







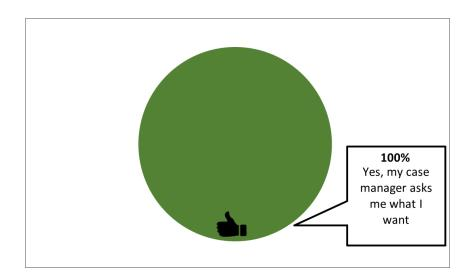


NCI tells us that 9 out of every 10 people said they do not feel lonely.

Does your case manager ask what you want?









NCI tells us **10** out of every **10** people said their case manager asks them what they want.

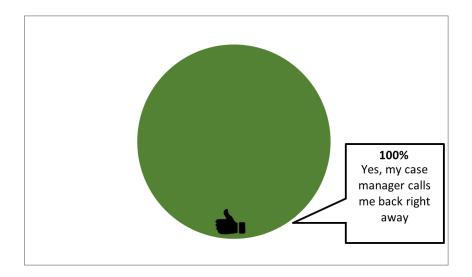
If you call your case manager, do they call you back right away?











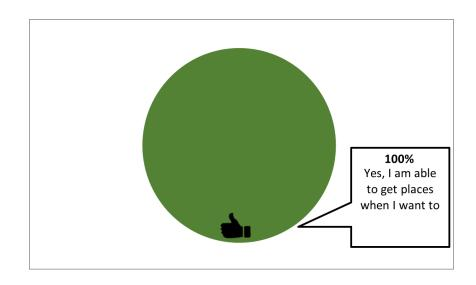


NCI tells us **10** out of every **10** people said **their case manager calls them back right away.**

Are you able to get places when you want to do something outside your home?





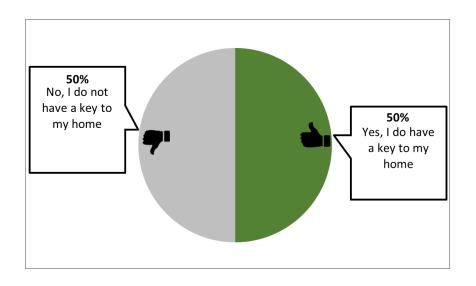




NCI tells us **10** out of every **10** people said they are able to get places when they want.

Do you have a key to your home?





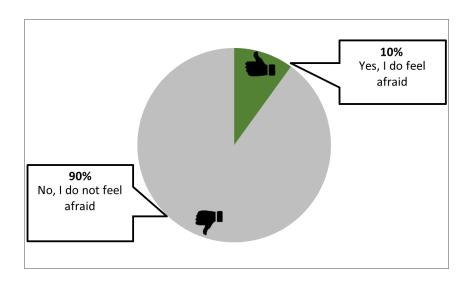


NCI tells us **5** out of every **10** people said **they have a key to their home.**

Are there places where you feel afraid?







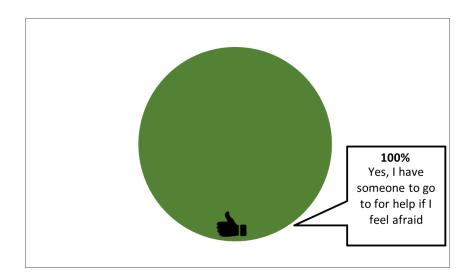


NCI tells us 1 out of every 10 people said they feel afraid in at least one place.

Do you have someone to go to if you feel afraid?





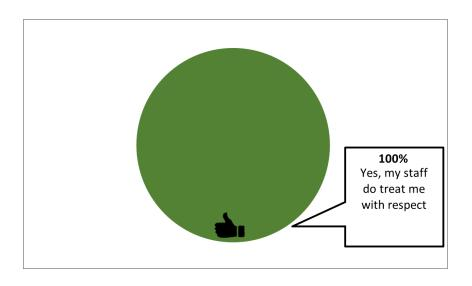




NCI tells us **10** out of every **10** people said they have someone to go to if they feel afraid.

Do your staff treat you with respect?



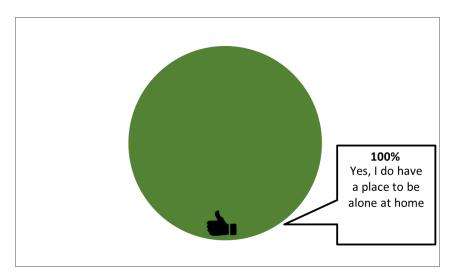




NCI tells us that 10 out of every 10 people said their staff treat them with respect.

Do you have a place to be alone at home?





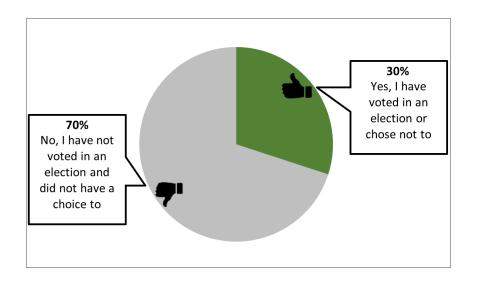


NCI tells us **10** out of every **10** people said **they have a place to be alone at home.**

Have you ever voted or chose not to?









NCI tells us **3** out of every **10** people said **they have voted or chose not to.**

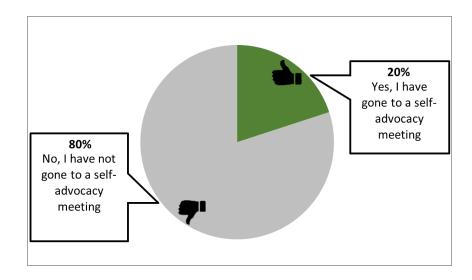
Have you gone to a self-advocacy meeting?













NCI tells us 2 out of every 10 people said they have gone to a self-advocacy meeting.

What We Have Learned from the National Core Indicators Adult Consumer Survey

NCI Results From People Across Tennessee in 2015-16
User-Friendly Version



http://www.nationalcoreindicators.org/

A Collaborative Effort of

NASDDDS

National Association of State Directors of Developmental Disabilities Services

Mary Lou Bourne mlbourne@nasddds.org

113 Oronoco Street Alexandria, VA 22314 703.683.4202



Alixe Bonardi abonardi@hsri.org

2336 Massachusetts Avenue Cambridge, MA 02140 617.876.0426